

REVITALIZING YOUR CLUB

INTRODUCTION/OVERVIEW

INSTRUCTOR _____

LEARNING OBJECTIVES _____

At the end of this session, participants should be able to:

1. **Recognize the president's role in leading changes to create a highly-functional club**
2. **Identify attributes of a highly effective and vibrant Rotary Club**
3. **Identify areas where changes in your club may be needed**
4. **Identify or list actions you can take to help in initiating changes**
5. **Outline a specific action plan to make changes in your club**

RESOURCES

- Club Assessment Tools EN- (808)
- Club President's Manual 222-EN
- Be a Vibrant Club 245-EN

Websites

- www.pnwrotarypets.org
- www.rotary.org

What are the attributes of the President in a Vibrant Club?


CHARACTERISTICS OF A VIBRANT CLUB

What are the Characteristics of a Vibrant Club?




WHAT IS GOING RIGHT IN YOUR CLUB

What is going right in your club?




WHAT ARE THE CONCERNS IN YOUR CLUB

What are the key concerns your club is facing now?



ADDRESSING THE KEY CONCERNS

What actions can be taken to address the key concerns?



MY ACTION PLAN

Action Item	
Who owns the action Item	
What is the time frame for the Action Item?	
How will you measure success?	
How will you recognize the contributions of others?	
How will you involve others?	